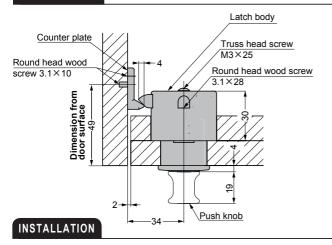
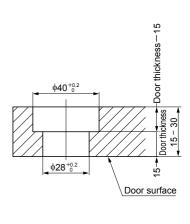
LAMP. PUSH KNOB LATCH PKL-07, PKL-08 INSTALLATION MANUAL

Thank you for selecting our product. Before starting installation, please read this manual thoroughly to ensure correct installation. Please keep this manual at hand for future reference.

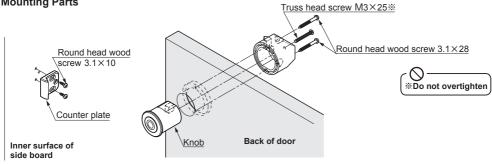
DIMENSIONS

DOOR PROCESS DIMENSIONS

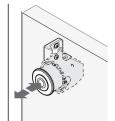




Mounting Parts



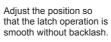
2 Operation Check



Check if latch works properly while pushing the knob (once to lock, once again to unlock).

Be sure to push the knob at closed position. Latch may be damaged if you close the door after pushing the knob.

Adjusting counter plate





4 Fastening counter plate

With the round head wood screw fasten the plate through the round hole





SUGATSUNE KOGYO CO.,LTD Tokyo, JAPAN

Manufacturer of **LAMP** brand Products

Phone: +81 (0)3 3866 2260 E-mail:export@sugatsune.co.jp